
Cold Water Storage Tanks
MINI-HC Serie
(Hot & Cold wall-mounted)





Cold Water Storage Tanks MINI-HC Serie (Hot & Cold wall-mounted)

The MINI-HC series includes heat sink tanks for "Hot & Cold" plants suitable for use with heat pumps, perform hydraulic circuit breaker functions (making the flows of the two circuits independent) and the thermal flywheel (to minimize the heat pump starts). The MINI-HC has two additional connections dedicated to a supplementary source.

Material: carbon steel

External covering: painted galvanized metal sheet

Insulation

Capacity (l)	Туре
40, 80	High density rigid polyurethane foam

Operational limits

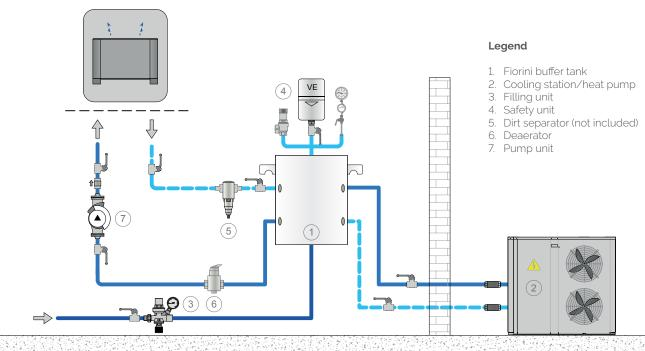
Min. temperature	Max. temperature	Max. pressure				
-10 °C	90 °C	5 bar				

		NI ounted		Vertical p	ackaging
Capacity	Code	Price	Energy label	Dimensions cm	Weight kg
40	817010175X		В	50x50x50	25
80	817010176X		В	50x50x100	35

Standard Accessories: see pag. 128

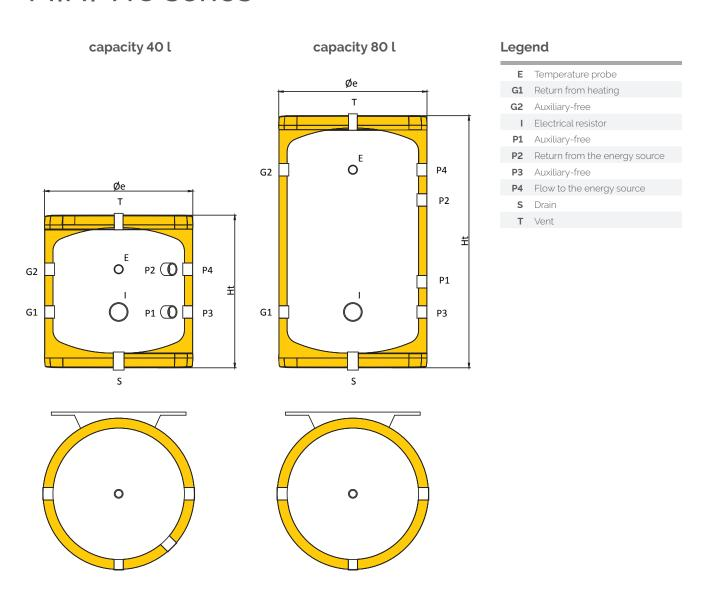








Cold Water Storage Tanks: Dimensions MINI-HC series



Couplings chart

Capacity l	E inch	G1 inch	G2 inch	l inch	P1 inch	P2 inch	P3 inch	P4 inch	S inch	T inch
40	1/2"	1"	1"	1"1/2	1"	1"	1"	1"	3/4"	1/2"
80	1/2"	1"	1"	1"1/2	1"	1"	1"	1"	3/4"	1/2"

Height chart

Capacity l	Øe mm	Ht mm	R* mm	E mm	G1 mm	G2 mm	l mm	P1 mm	P2 mm	P3 mm	P4 mm	T mm
40	460	477	663	307	177	307	177	177	307	177	307	477
80	460	862	978	682	187	682	187	287	582	187	682	862

R*: Reversal quota

