KRD 451/3c THE NEO-CLASSIC 451 **KRD 649/3c** THE NEO-CLASSIC 649 **KRD 745/3c** THE NEO-CLASSIC 745

As Part of the Neo classic range, the Neo-Classic 3 column is a narrow design suited for areas where space is crucial the design first emerged in 1890 and represented a revival of an earlier classical style. Similar to our Victorian range, the Neo-Classical differs by having a pointed rather than a flat foot on each leg section.

Simple and stylish, its ordered symmetrical design makes it highly efficient in terms of heat output and convection and works perfectly in both period and modern interior schemes.



THE NEO-CLASSIC 451

RADIATOR DIMENSIONS Leg section height:

Leg section height:451mmMiddle section height:387mmSection length60mmRadiator depth:120mm

INLET & EXIT

Bottom inlet to floor: 45mm

Top inlet to floor: 345mm

Pipe centres to skirting board: 60mm

HEAT OUTPUT PER SECTION

Delta ΔT 50°C: 48Watts / 164BTUs Delta ΔT 60°C: 60Watts /207BTUs

RADIATOR WEIGHT

Empty weight per leg section:

Empty weight per middle section:

7.80Kgs

Filled weight per leg section:

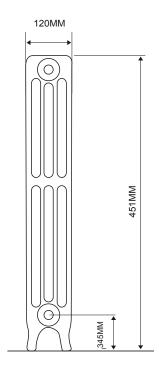
10.40Kgs

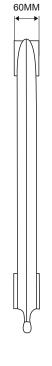
Filled weight per middle section:

8.32Kgs

INTERNAL VOLUME

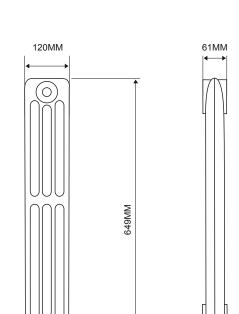
Leg section 300ml Middle section 300ml





 $^{^{}st}$ All measurements and sizes are approximate.

KRD 451/3c THE NEO-CLASSIC 451 KRD 649/3c THE NEO-CLASSIC 649 KRD 745/3c THE NEO-CLASSIC 745





RADIATOR DIMENSIONS	
Leg section height:	649mm
Middle section height:	578mm
Section length	60mm
Radiator depth:	120mm
INLET & EXIT	
Bottom inlet to floor:	110mm
Top inlet to floor:	610mm
Pipe centres to skirting board:	60mm
HEAT OUTPUT PER SECTION	
Delta ΔT 50°C:	73Watts / 249BTUs
Delta ΔT 60°C:	92Watts/314BTUs

RADIATOR WEIGHT	
Empty weight per leg section:	11.06Kgs
Empty weight per middle section:	10.62Kgs
Filled weight per leg section:	13.36Kgs
Filled weight per middle section:	12.88Kgs
INTERNAL VOLUME	

Leg section

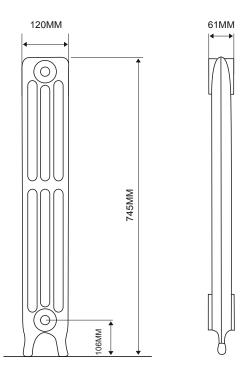
Middle section

*All measurements and sizes are approximate.

Terms & ConditionsIt is the policy of Arroll Limited to allow a 4% -/+ tolerance on all measurements and sizes provided. It is not recommended that plumbers fit pipe centres prior to the arrival and fitting of the radiator. Warranty is subject to the instillation of the radiator in accordance to the fitting instructions supplied. The Arroll name including its trademark is registered property of Arroll Limited, Belfast.

1000ml

1000ml



THE NEO-CLASSIC 745

RADIATOR DIMENSIONS	
Leg section height:	745mm
Middle section height:	675mm
Section length	61mm
Radiator depth:	120mm
INLET & EXIT	
Bottom inlet to floor:	106mm
Top inlet to floor:	710mm
Pipe centres to skirting board:	60mm
HEAT OUTPUT PER SECTION	
Delta ΔT 50°C:	92Watts / 313BTUs
Delta ΔT 60°C:	115Watts/395BTUs

RADIATOR WEIGHT	
Empty weight per leg section:	5.44Kgs
Empty weight per middle section:	5.24Kgs
Filled weight per leg section:	6.98Kgs
Filled weight per middle section:	6.72Kgs
INTERNAL VOLUME	

 $^{^*\}mbox{All}$ measurements and sizes are approximate.

Leg section

Middle section

1100ml

1000ml