RQ 560/2c THE PRINCE 560 RQ 800/2c THE PRINCE 800

The Prince is inspired by the traditional school radiator and is a perfect blend of simplicity and functionality. Its sleek curves and minimalist style lend a homely nonosense feel to industrial, contemporary and loft style spaces.



THE PRINCE 560

RADIATOR DIMENSIONS	
Leg section height:	560mm
Middle section height:	495mm
Section length	78mm
Radiator depth:	190mm

INLET & EXIT

Bottom inlet to floor: 110mm

Top inlet to floor: 510mm

Pipe centres to skirting board: 95mm

HEAT OUTPUT PER SECTION

Delta ΔT 50°C 81Watts / 276BTUs Delta ΔT 60°C: 101Watts /348BTUs

RADIATOR WEIGHT

Empty weight per leg section:

9.24 Kgs
Empty weight per middle section:

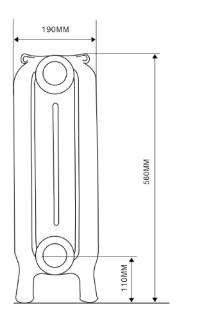
8.16 Kgs
Filled weight per leg section:

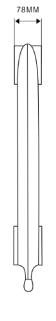
11.82 Kgs
Filled weight per middle section:

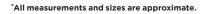
10.75 Kgs

INTERNAL VOLUME

Leg section 2300ml Middle section 2300ml







Terms & Conditions

RQ 560/2c - RQ 800/2c THE PRINCE 650 & 800

RQ 560/2c THE PRINCE 560 RQ 800/2c THE PRINCE 800



THE PRINCE 800

RADIATOR DIMENSIONS	
Leg section height:	800mm
Middle section height:	778mm
Section length	79mm
Radiator depth:	195mm

INLET & EXIT	
Bottom inlet to floor:	
Top inlet to floor:	

Top inlet to floor: 750mm

Pipe centres to skirting board: 95mm

110mm

HEAT OUTPUT PER SECTION

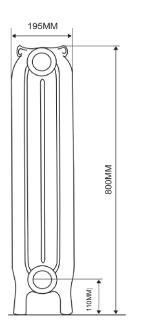
Delta ΔT 50°C 117Watts / 399BTUs Delta ΔT 60°C: 148Watts /504BTUs

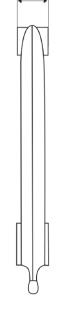
RADIATOR WEIGHT

Empty weight per leg section: 11.97Kgs
Empty weight per middle section: 12.36Kgs
Filled weight per leg section: 15.41Kgs
Filled weight per middle section: 15.64Kgs

INTERNAL VOLUME

Leg section 2300ml Middle section 3000ml





79MM

Terms & Conditions

^{*}All measurements and sizes are approximate.